

Year 5 - Drawing - I Need Space- Term 2

Key Vocabulary

CONTRACTOR OF THE PROPERTY OF	
collagraphy	A printmaking process that uses textures to create interesting surfaces within a print.
decision	After taking different things into account you come to a conclusion.
futuristic	An object or image that looks like it is from the future
imagery	A collection of visual images.
propaganda	Information, that may be misleading, to promote an often political cause.
purpose	The reason for something being created.
retrofuturism	A vision of what the future might look like created in the pre-1960s.
technique	Applying a particular method of making something.

Impact of the Space Race on art and design









Retrofuturism



Art produced between 1950-1960 that depicted what people imagined the future would look like.

Credit: Look and Learn / Bridgeman Images

What was the space race?



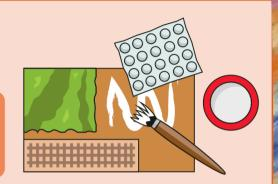
During the 1950s and 1960s, the United States of America and the Soviet Union were competing for supremacy in many areas, including competing to explore space.

Making a collagraph printing plate

Step

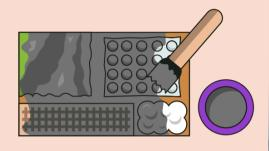
Glue the different textures to your flat cardboard plate.

Top tip!
It must be
allowed to dry
completely
before you use
it.



Step 2

Completely cover your plate with printing ink.
Use a thick brush to get into all the gaps. Make sure the ink is evenly applied.

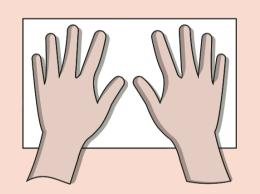


Step 4

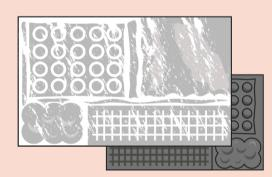
Step 3

Place your inked plate onto your paper and press firmly all over. You can use a dry roller to do this.

Top tip!
Work from top
to bottom to
smooth over the
entire plate.



Peel the paper away from the printing plate to reveal your print!



To know statements

I know how to explore the purpose and effect of imagery

I know how to understand and explore decision making in creative processes.

I know how to develop drawn ideas through printmaking

I know how to test and develop ideas using sketchbooks

I know how to apply an understanding of drawing processes to revisit and improve ideas.

What can you remember from previous work?

How can you draw using tone to create a 3D effect? What is mixed media drawing? What is contrast?

Anything else you have learnt? What have you enjoyed?