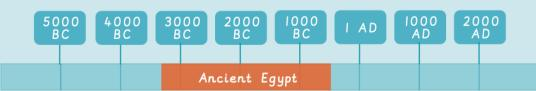


Year 3 - Craft and Design - Ancient Egyptian Scrolls - Term 2

Key Vocabulary

	March Company of the	
	Ancient	In historical terms it is something from a long time ago and no longer exists
	Colour	A feature of everything in the world that is seen through the way it reflects light
	Composition	Putting different elements together in a pleasing way
	Egyptian	Someone or something decendant from Egypt
	Imagery	A collection of images from a range of art forms
を で に	Layout	The arrangement of different elements within a given space
	Papyrus	A riverside plant used to make paper
	Pattern	Pattern is a design in which shapes, colours or lines are repeated
	Technique	Skills applied by an artist to produce a particular art form

Where are the Ancient Egyptians in history?



Where is Egypt?



Ancient Egyptian art facts:

The most important people were often the largest object in Ancient Egyptian paintings



Ancient Egyptian paintings are painted in 2D (flat images) with no perception of 3D form



People were always painted from the side



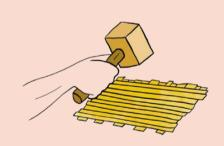
They used white, black, red, yellow, green and blue. These colours came from minerals they would find around the area they lived in



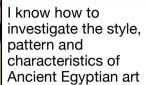
Making papyrus style paper







To know statements



I know how to apply design skills inspired by the style of an ancient civilisation

I know how to apply understanding of ancient techniques to construct a new material.

I know how to apply drawing and painting skills in the style of an ancient civilisation

I know how to apply an understanding of Egyptian art to develop a contemporary response

What can you remember from previous work?

What are the steps of felt making?
Why can maps inspire you to produce art?
What is print-making and how do you do it?

Anything else you have learnt? What have you enjoyed?